


TOTAL SUBSCRIBERS



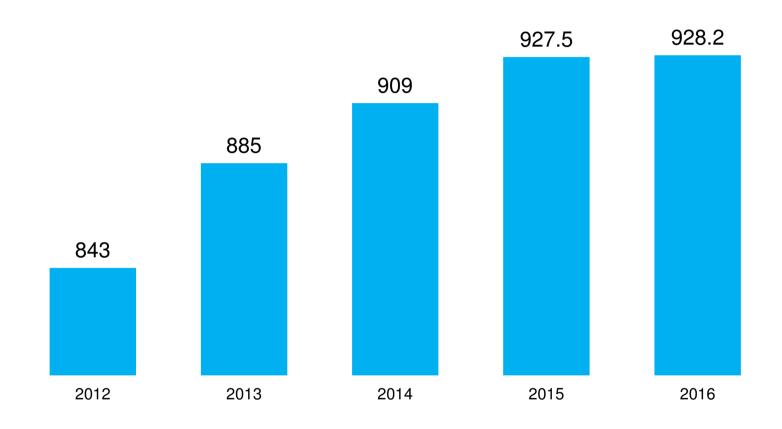






REVENUE





TOTAL ARPU



ARPU FROM SKY TRADITIONAL SUBSCRIBERS

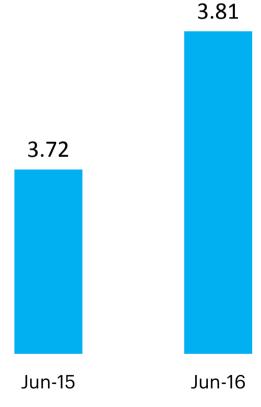


SKY PREMIUM PRODUCTS PER SUBSCRIBER





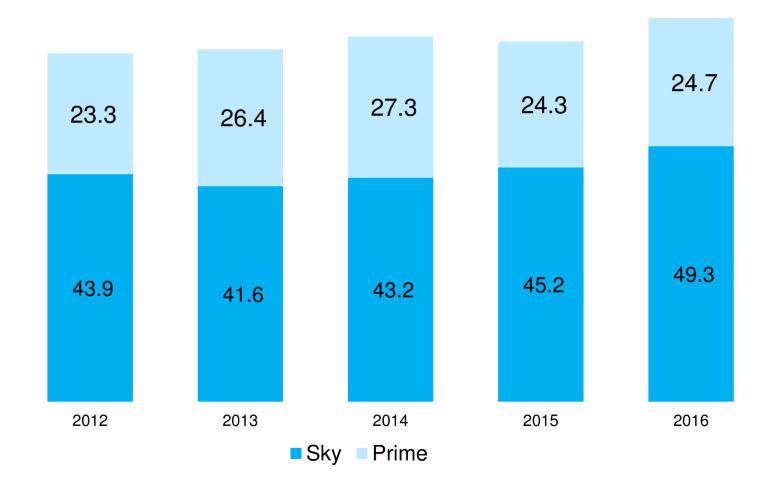






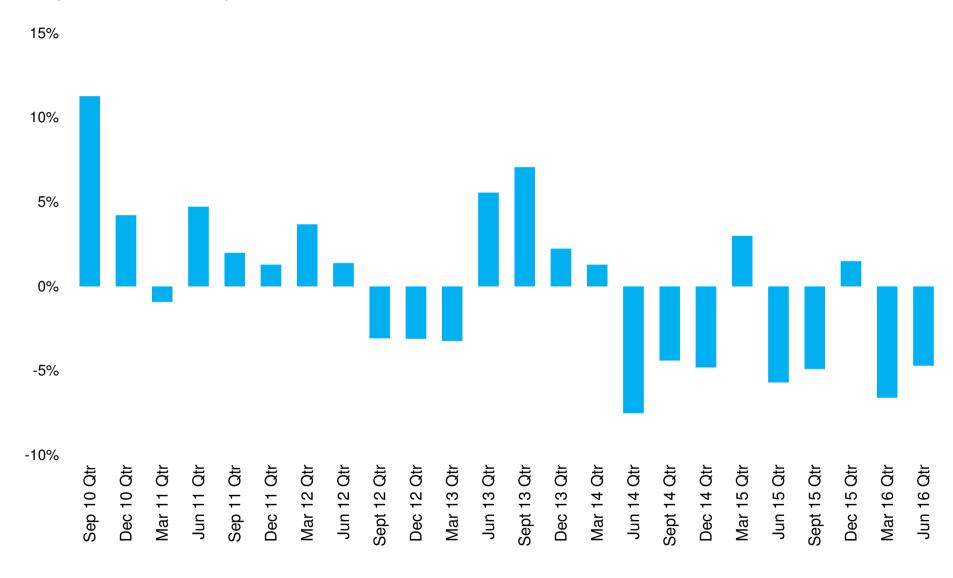
ADVERTISING REVENUE

Millions

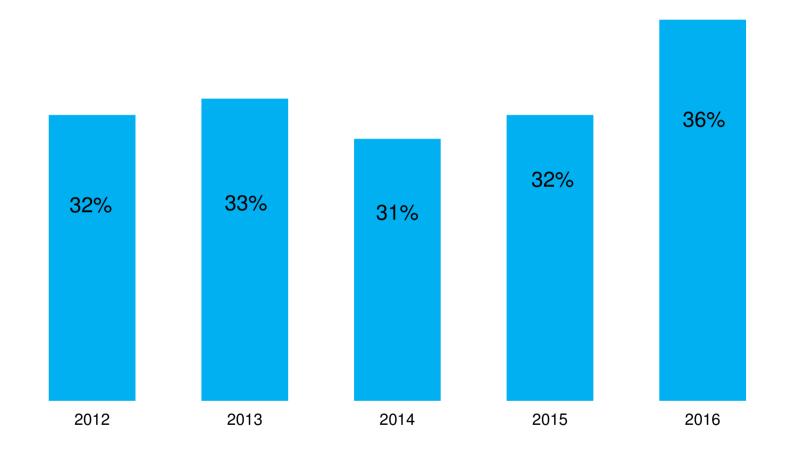


TOTAL TELEVISION ADVERTISING REVENUE

(YOY QUARTERLY CHANGE)

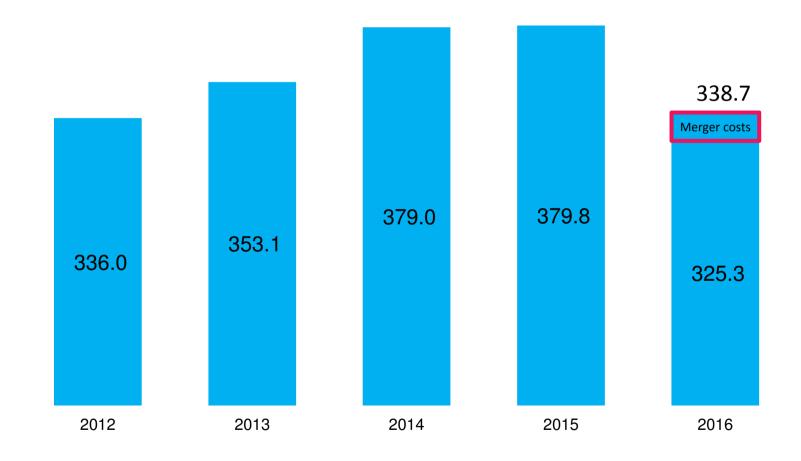


PROGRAMING COSTS % REVENUE



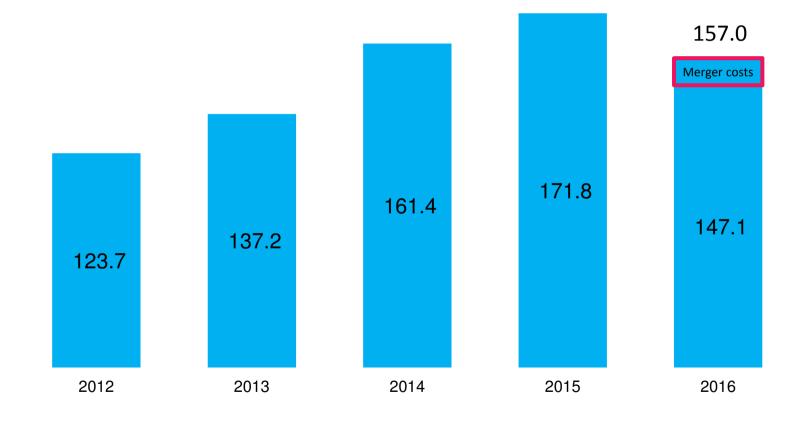
EBITDA

Millions



NET PROFIT

Millions



FINANCIAL DETAIL

RESULTS SUMMARY

	2015	2016	% Change	
Revenue	927.5	928.2	0.1%	
Operating Expenses	547.7	602.9	10.1%	
EBITDA	379.8	325.3	(14.4%)	
Depn & Amort	119.2	100.2	(15.9%)	
EBIT	260.6	225.1	(13.6%)	
Interest	21.7	20.1	(7.4%)	
Tax	67.1	57.9	(13.7%)	
NET PROFIT after TAX	171.8	147.1	(14.4%)	

REVENUE ANALYSIS

	2015	2016	% Change
Core satellite revenue	760.0	753.1	(0.9%)
Other subscriptions	71.2	79.3	11.4%
Advertising	69.5	74.0	6.5%
Installation and other revenue	26.8	21.8	(18.7%)
TOTAL REVENUE	927.5	928.2	0.1%

EXPENSE ANALYSIS

	2015	2016	% Change
Programming	296.6	331.1	11.6%
Subscriber related costs	107.1	106.3	(0.7%)
Broadcasting and infrastructure	91.2	96.0	5.3%
Depreciation and amortisation	119.2	100.2	(15.9%)
Other costs	52.9	69.5	31.4%
TOTAL EXPENSE	667.0	703.1	5.4%

CAPITAL EXPENSE ANALYSIS

	2015	2016	% Change		
Install	29.7	32.6	9.8%		
Decoders	22.8	63.8	179.8%		
Other	63.0	32.4	(48.6%)		
TOTAL CAPITAL EXPENSE	115.5	128.8	11.5%		

OPERATING CASHFLOW

	2015	2016	% Change
Operating Cashflow	282.9	275.8	(2.5%)
Capex	-115.5	-133.6	15.7%
Net debt drawn/(repaid)	-30.0	0	(100%)
Dividends	-131.1	-131.7	0.5%
Other	-8.3	-5.6	(32.5%)
NET CASH MOVEMENT	-2.0	4.9	(345.0%)

FUNDING PROFILE

	FACILITY	DRAWN	MARGIN	MATURITY	
Bank Debt	\$350m (1)	\$50m	145bp	Jul 2020	
Bond - A	\$200m	\$200m	65bp	Oct 2016	
Bond - B	\$100m	\$100m	Fixed rate at 6.25%	Mar 2021	

(1) Reduced to \$300m July 2016

FOREIGN CURRENCY HEDGING

For USD exposures

- 95% hedged for 30 June 2016 @ 0.6740
- ▶ 55% hedged for June 2017 year @ 0.6993
- 39% hedged for June 2018 year @ 0.7038

For AUD exposures

- 92% hedged for 30 June 2016 @ 0.9251
- ▶ 42% hedged for 30 June 2017 @ 0.9260

Average \$US payment rate for Opex for the year to June 16 @ 0.7558

DIVIDEND

The Board has declared a fully imputed final dividend of 15.0 cps (\$58.4m) to be paid and a supplementary dividend of 2.6471 to be paid to non-residents.

Record date is 9 September 2016.

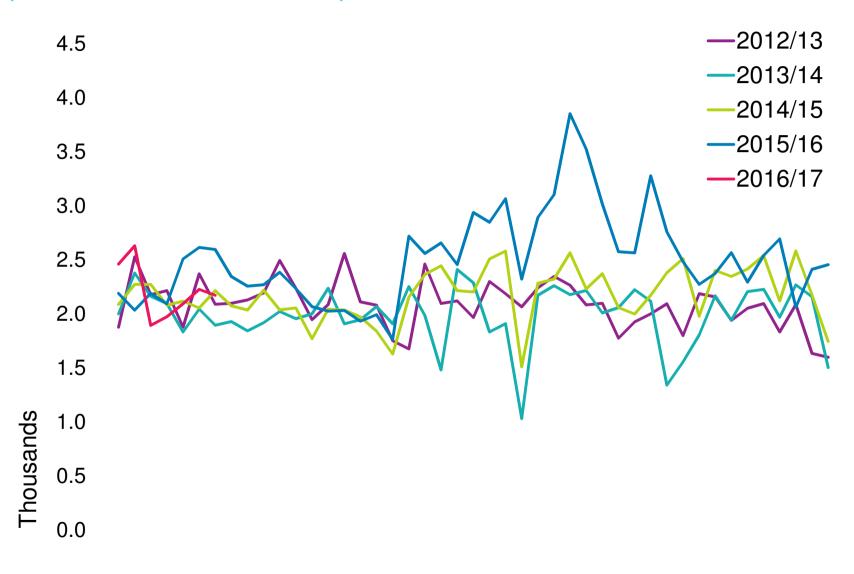
Payment date is 16 September 2016.

	2016	2015	2014	2013	2012	2011	2010	2009	2008
Interim	15.0	15.0	14.0	12.0	11.0	8.0	7.0	7.0	7.0
Final	15.0	15.0	15.0	12.0	11.0	10.5	7.0	7.0	7.0
Ordinary Total	30.0	30.0	29.0	24.0	22.0	18.5	14.0	14.0	14.0
Special	ectic me care mod mod mod mod mod me care mod	0	0	0	32.0	25.0	0	0	0
TOTAL	30.0	30.0	29.0	24.0	54.0	43.5	14.0	14.0	14.0


STRATEGY AND TRENDS

TOTAL DISCONNECTS

(WEEKLY FOR THE YEAR ENDING JUNE)



SKY GO 1.6 1.4 1.2 1.0 0.8 0.6 0.4 0.2 0.0 July 2015 August September October November December January February March April 2016 May 2016 June 2016 2015 2015 2015 2015 2016 2016 2015 2016





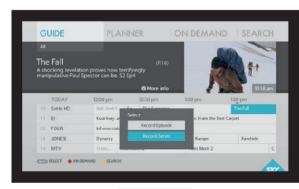
New SKY BOX rollout

65%

Completed





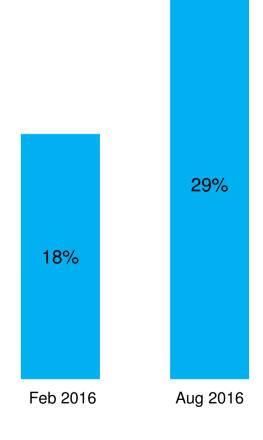


CONNECTIVITY ON SKY BOXES

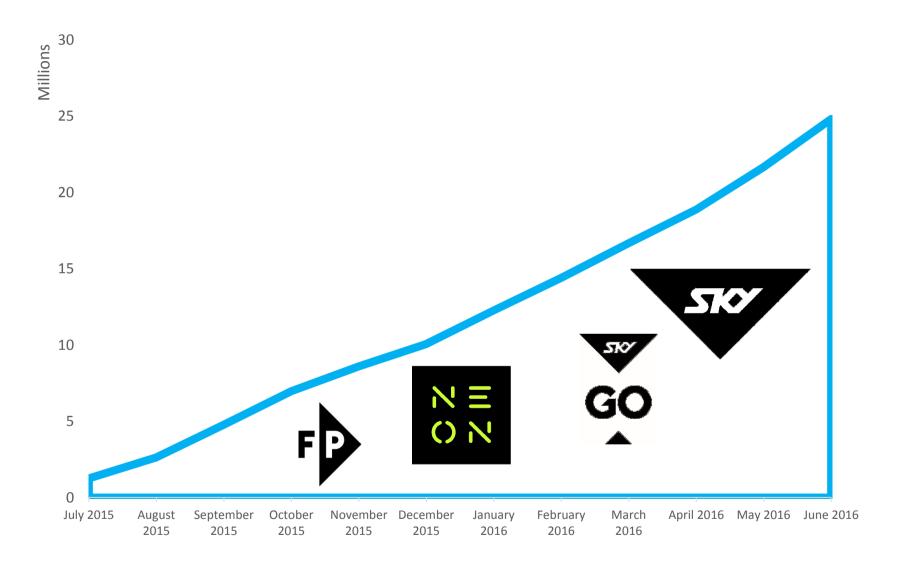








SKY'S NEW WORLD OF DOWNLOADS







Andrew Cornaga/www.photosport.co.nz



- 12 Channels of Olympic coverage on SKY SPORT
- Up to 15 hours of near-live coverage on PRIME
- Olympic Video Player
- SKY NEXT Athletes

COME WITH US

VIEWERHOURS





WITH SKY

5.8 Million

NO SKY

10.6 Million



LINEAR SKY

17.9 Million

OTT SKY

13.3 Million



GOLF COVERAGE ON SKY







THEOPEN

CHAMPIONSHIP





COME WITH US







FOOTBALL COVERAGE ON SKY

OGINJ SPORTS



COME WITH US





